

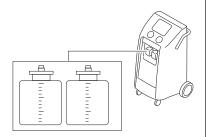
AIR-NEX 9320 | 9420 Quick start guide

HETTER

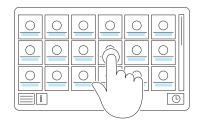
6161



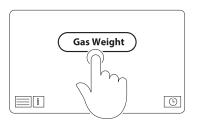
1. Check oil levels



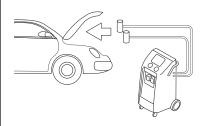
3. Choose maker and car model



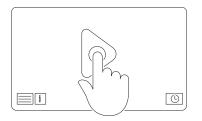
2. Check gas weight available



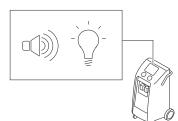
4. Connect hoses to vehicle



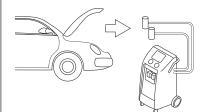
5. Press start



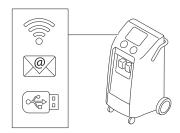
6. Wait till end of process



7. Disconnect hoses



8. Print report



 \triangle

Wear Personal Protective Equipment





Periodically check pump oil level



Periodically check software version





Before every cycle, we recommend analyzing the type of gas inside the vehicle

This card is a "Quick Start Guide" and is not meant to substitute for an instruction manual.

For additional information or more detailed instructions, please refer to the user manual using the provided QR Code.



www.brainbee.mahle.com www.mpulse.mahle.com This Quick Guide is available in additional languages: scan QR Code to download

